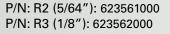
COMPACT BEVELING TOOL ACCESSORIES









P/N: 623566000

Replacement Insert Screws

■ Pack of 10

■ Chamfer and radius versions

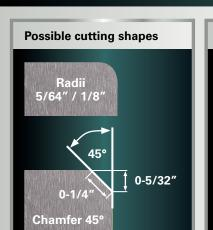
■ Constructed of long life tungsten carbide

Indexable Carbide Inserts

- Pack of 10

P/N: 623560000 - 45°

VARIOUS APPLICATION AREAS














HIGH SURFACE QUALITY = PRECISE WORK RESULTS



- Uniform surfaces for highest weld quality
- Edge breaking/deburring of sheet metal
- Perfect radii of edges for optimal paint/coating preparation

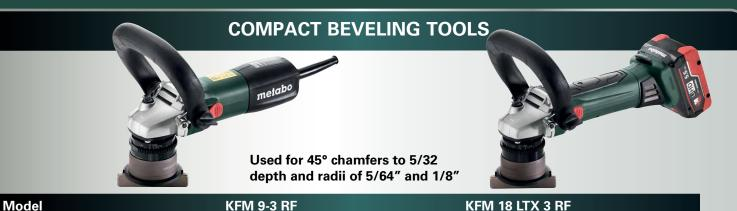
Optimal paint/powder coating preparation

- Uniform coating thickness

 → best protection from corrosion







Model	KFM 9-3 RF	KFM 18 LTX 3 RF	
Order No.	601751750	601754750 (5.5 AH LiHD Kit) 601754840 (Bare)	
No-Load RPM	4,500-11,500	7,000	
Rated Input Power/battery pack	900W / 8.0A	18 V LiHD, 5.5 Ah	
Max. chamfer height at 45°	5/32"	5/32"	
Possible radii	5/64" and 1/8"	5/64" and 1/8"	
Depth setting index	.004 increments	.004 increments	
Type of edges	Chamfer and radius	Chamfer and radius	
Cable length	13'	n/a	
Tool weight (without power cable)	5.5 lbs.	6.8 lbs. (including battery)	
Includes:	(Torx 15 driver, 1.5mm hex key, 2 ea. 45° bevel and		

BEVELING TOOLS FOR WELD SEAM PREPARATION



Models	KFM 15-10 F	KFMPB 15-10 F	KFM 16-15 F
Order No.	601752620	601755620	601753620
No-Load RPM	7,800 - 12,200	12,500	12,000
Rated input power	1,500W /13A	1,500W /13A	1,550W / 14A
Maximum bevel height at 45°	3/8"	3/8"	5/8"
Depth setting index	.004 increments	.004 increments	.004 increments
Bevel angle setting	0 – 90 degrees	0 – 90 degrees	0 – 90 degrees
Cable length	13′	13′	13′
Tool weight (without power cable)	10.8 lbs./11.2 lbs.	10.8 lbs./11.2 lbs.	15.2 lbs.
Includes:	(Torx 15 driver, 4mm hex key, 10mm wrench, 3 SQ4 carbide inserts (623564000), roller guide for pipe)		

JOIN THE CONVERSATION!



Metabo Corporation Phone: 610-436-5900 or 800-638-2264 Fax: 800-638-2261

Metabo Canada Inc. Phone: 905-624-5897 or 877-638-2261 metabo



WELD PREP, EDGE PREP, BEVEL, **CHAMFER AND RADIUS**



COMPACT BEVELING TOOLS

LARGE BEVELING TOOLS FOR WELD PREPARATION

LARGE BEVELING TOOL ACCESSORIES




Patented One-Touch Controller

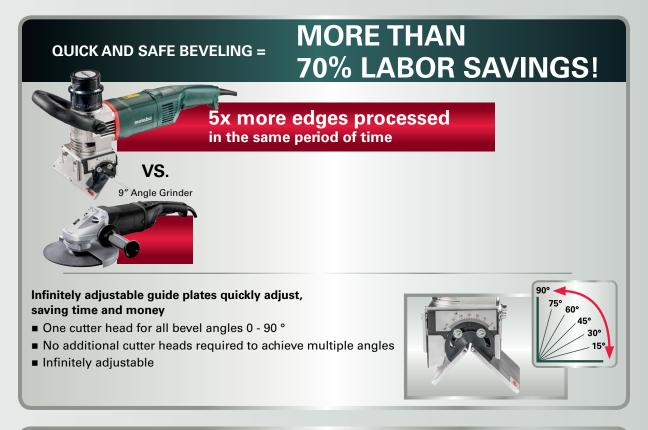
- Tool free depth adjustment
- Unmatched precision
- Locked in depth settings













ACCESSORIES



P/N: 623564000 (For Steel)

Indexable Carbide Inserts

■ Longer life & fewer replacements are required



P/N: 623565000 (For Stainless Steel)



Metals)



(For Aluminum Plastic and Soft

P/N: 623566000

Replacement Insert Screws

■ Pack of 10

